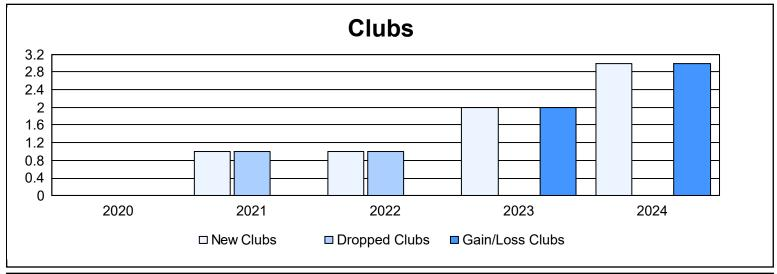
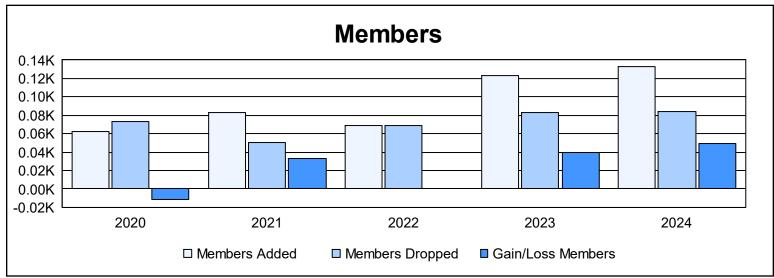
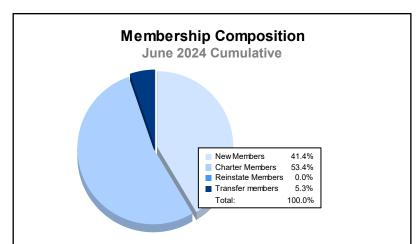
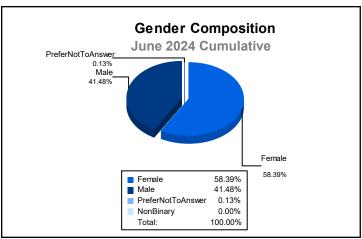
District 130 As of June 2024 Cumulative

Year	New Clubs	Dropped Clubs	Gain/ Loss Clubs	New Members	Charter Members	Reinstate Members	Transfer Members	Total Member Added	Total Members Dropped	Gain/ Loss Members
2019-2020	0	0	0	58	3	1	0	62	73	-11
2020-2021	1	1	0	51	30	0	2	83	50	33
2021-2022	1	1	0	42	23	0	4	69	69	0
2022-2023	2	0	2	59	49	13	2	123	83	40
2023-2024	3	0	3	55	71	0	7	133	84	49
Average	1	0	1	53	35	3	3	94	72	22









MBR0065 Page 2 of 2 9/11/2024 1:36:02PM